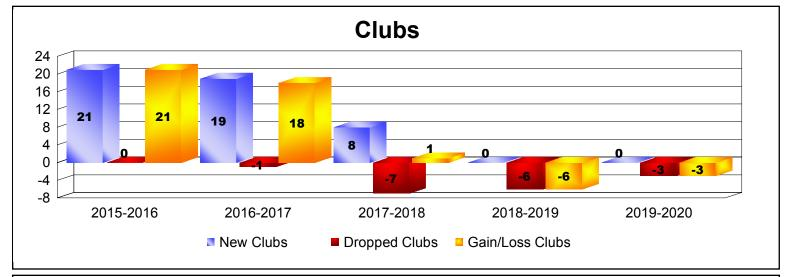
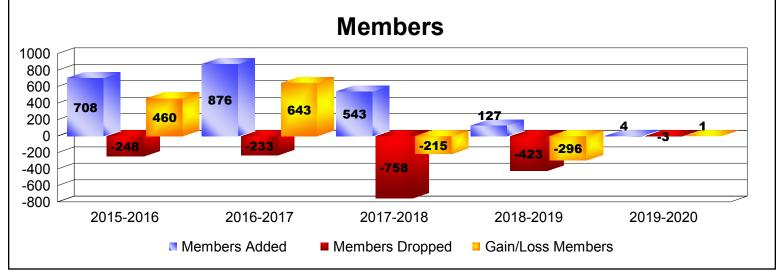
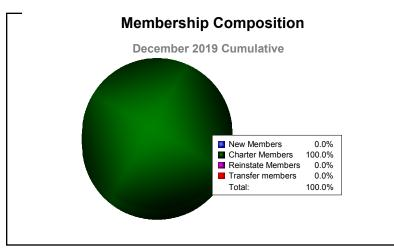
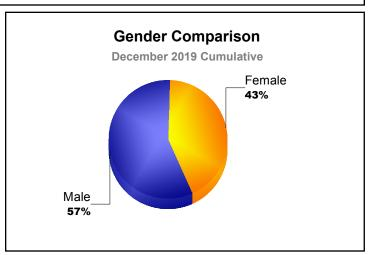
District 392 As of December 2019 Cumulative

Year	New Clubs	Dropped Clubs	Gain/ Loss Clubs	New Members	Charter Members	Reinstate Members	Transfer Members	Total Member Added	Total Members Dropped	Gain/ Loss Members
2015-2016	21	0	21	66	642	0	0	708	-248	460
2016-2017	19	-1	18	288	572	0	16	876	-233	643
2017-2018	8	-7	1	244	270	15	14	543	-758	-215
2018-2019	0	-6	-6	29	66	0	32	127	-423	-296
2019-2020	0	-3	-3	0	4	0	0	4	-3	1
Average	10	-3	6	125	311	3	12	452	-333	119









MBR0065 Page 1 of 1 1/6/2020 4:34:47AM